

The Golden Age of Gas in Europe

is probably behind us

Dr Pierre Noël

EPRG, University of Cambridge pn243 [at] cam.ac.uk

Gas to Power Forum 2012 – Berlin, 24th January 2012

EPRG, University of Cambridge

Economic & social science research in energy markets & policy – *electricity, gas and carbon.*

Supported by the UK Research Councils and a group of Corporate Members:



















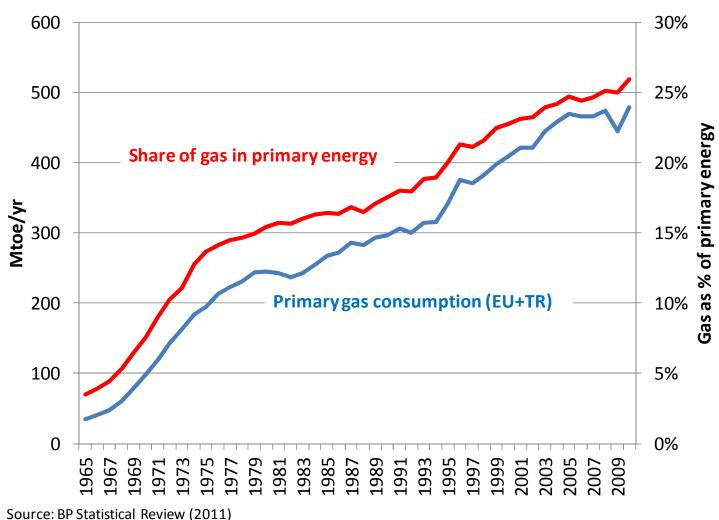
Key points

- 35 years post-1965 have been a golden age for European gas -- But it came to an end around 2003-4
- Leading projections see continued (if slowing) growth in European gas consumption, driven by the power sector
- They show continued import growth, LNG and pipeline, with a significant contribution from Russia
- This is questionable, on the demand and supply side alike

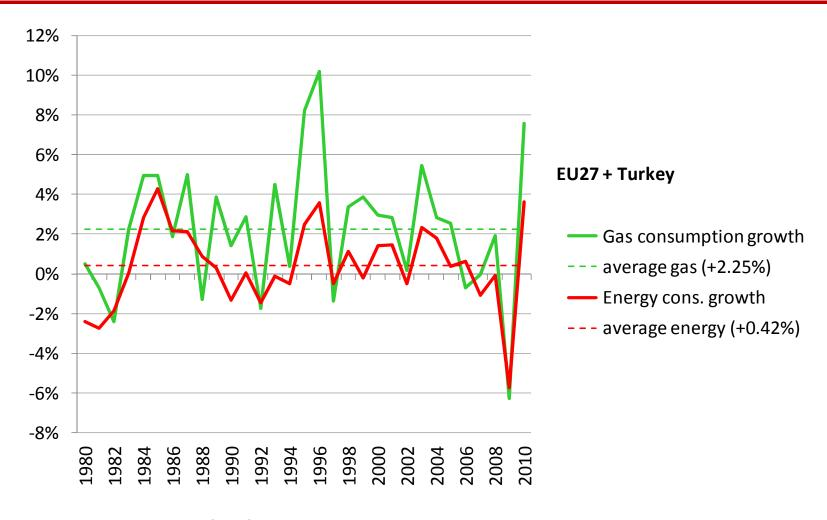
Contents

- 1. The golden age of gas behind us
- 2. Growing gas demand in power generation?
- 3. Continued gas import growth? Growing contribution from Russia?
- 4. Conclusions

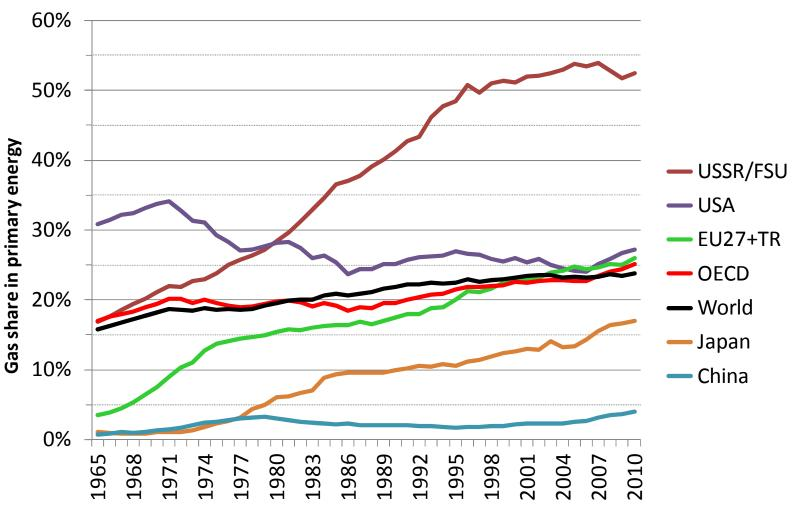
1960s-2000s - The Gasification of Europe



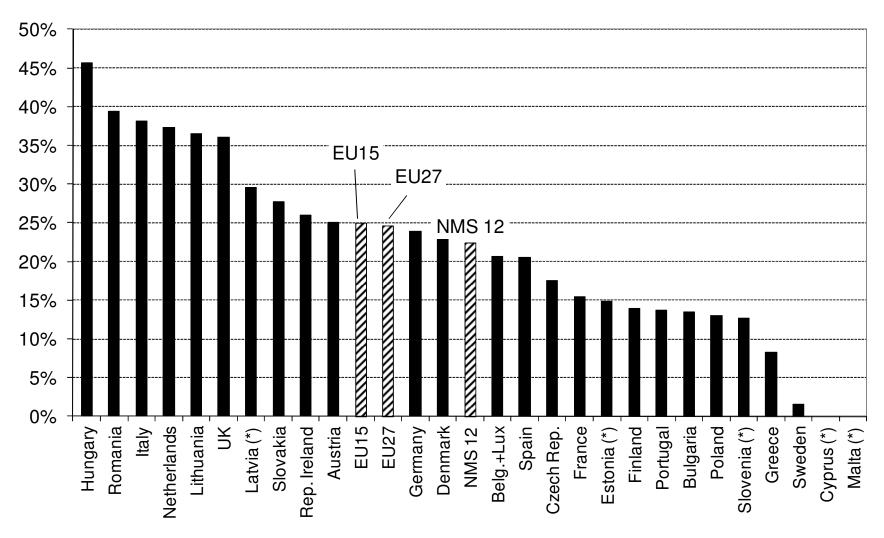
Gas v. Primary Energy



Europe catches up with World, OECD, US



Diversity in reliance on natural gas



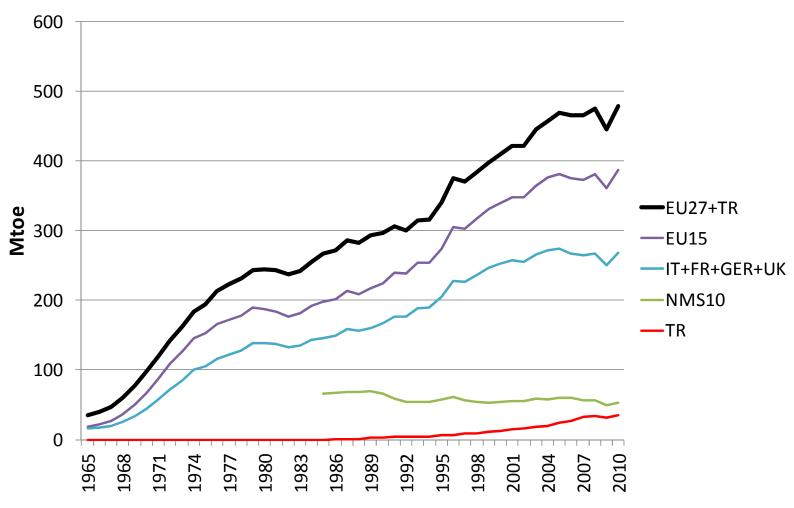
Cumulative energy, 1970-2010

EU27 Gas Consumption	12.4 Gtoe
EU27 Nuclear Consumption	5.8 Gtoe
EU27 oil consumption	28.3 Gtoe
EU27 hydro consumption	2.8 Gtoe
Saudi oil exports	14 Gtoe
US oil imports	16.2 Gtoe

Contents

- 1. The golden age of gas behind us
- 2. Growing gas demand in power generation?
- 3. Continued gas import growth? Growing contribution from Russia?
- 4. Conclusions

Has gas demand peaked in Europe?



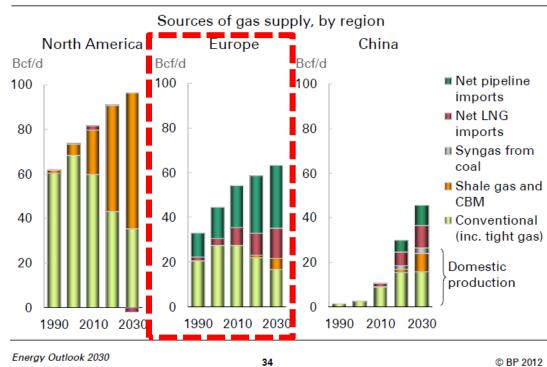
IEA & BP (and others) think no

2010-2030

- Consumption up by 100bcm
 - Idem IEA 'Golden Age'
- Conv. prod. down by 100bcm
 - IEA'Golden Age': -70bcm
- About 40bcm shale+CBM
- Imports up by 160bcm
 - IEA'Golden Age': 140bcm
- Pipeline imports grow nearly as quickly as LNG imports
- Power is key to demand growth – mainly through fuel substitution

Unconventional gas will play a growing role...



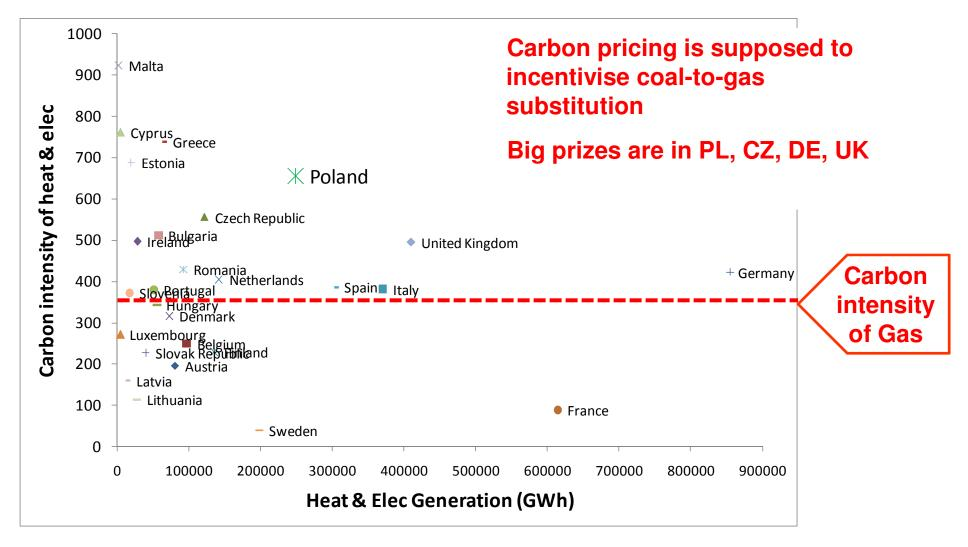




Gas in power generation

- Current economics look bad
 - Stagnant GDP falling power demand
 - Reserve margins high; spreads low
 - Gas price rally of 2010 brought coal back
 - New CCGTs do not break-even in CWE or UK market

The case for fuel substitution

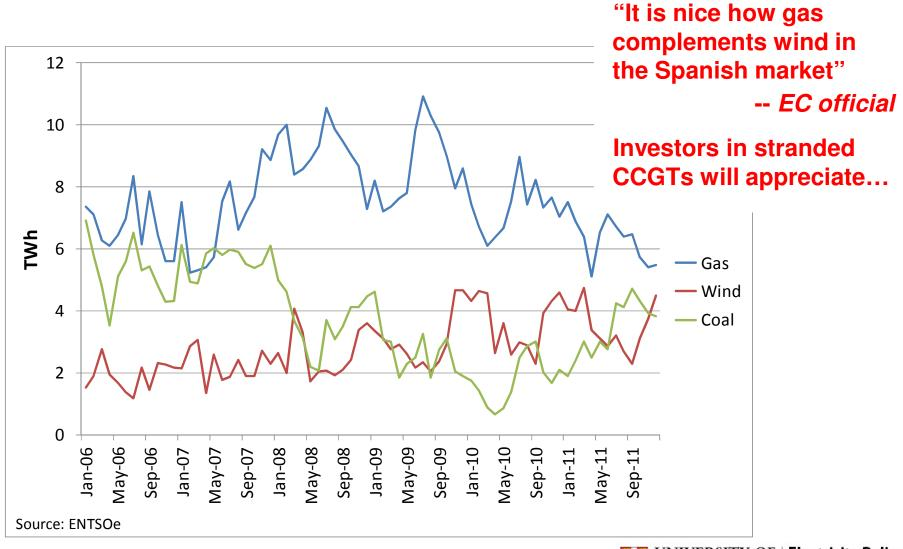


IEA data

Growth in gas for power? (2/4)

- Questioning the gas-for-CO2-reduction story
 - Inter-fuel competition is heavily "managed" in Europe
 - EU has effectively abandoned its climate policy in favour of a renewables policy – not the same at all
 - Coal is protected by low carbon price & subsidies
 - Gas may be the big loser -- Cf Spain

Spain: wind and coal displace gas



Growth in gas for power? (3/4)

- "Energy security" concern do not favour gas
 - Central Europe (PL + CZ) politics of Russian dependence
 - a dash for gas very unlikely they will wait for nukes
 - UK Preventing a new dash for gas is a permanent theme of public discourse (including by ministers)
 - One driver of the Electricity Market Reform
 - LT feed-in-tariff contracts for all low-C, incl. nuclear

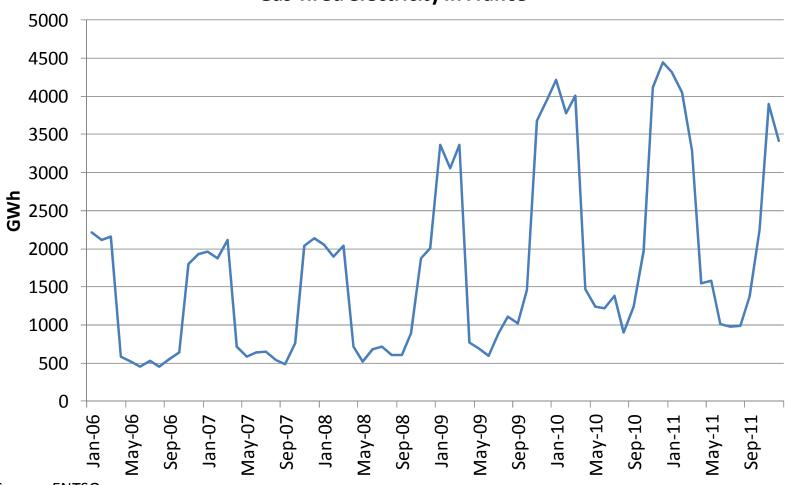
Growth in gas for power? (4/4)

- Policy-driven fuel substitution
 - UK -- compelling mid-term case for new CCGTs
 - 9GW coal to drop in 2015 (LCPD)
 - Carbon Price Floor will support gas v. coal
 - But longer-term the policy would drive gas out
 - Unreliable base-load (wind) will incentivise OCGTs
 - France don't bet on a nuclear exit
 - The French (partial) exit from nuclear is as solid as the German nuclear life-extension – an oil / gas crisis will bring nuclear back ('Fukushima in reverse')
 - However, winter gas generation is growing in FR



Gas generation in France



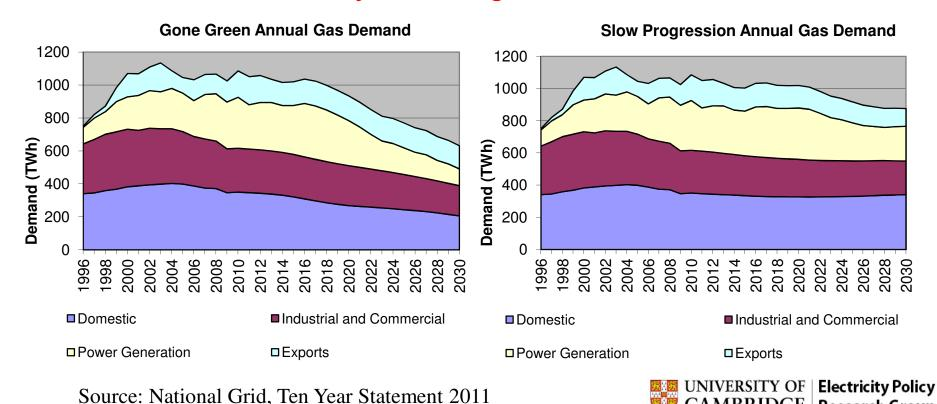


Source: ENTSOe



What does it all mean? – The case of UK

- Decline in residential (efficiency) & industrial
- Long-term subsidy contracts to renewables + nuclear
- Gas demand slowly declining, at best

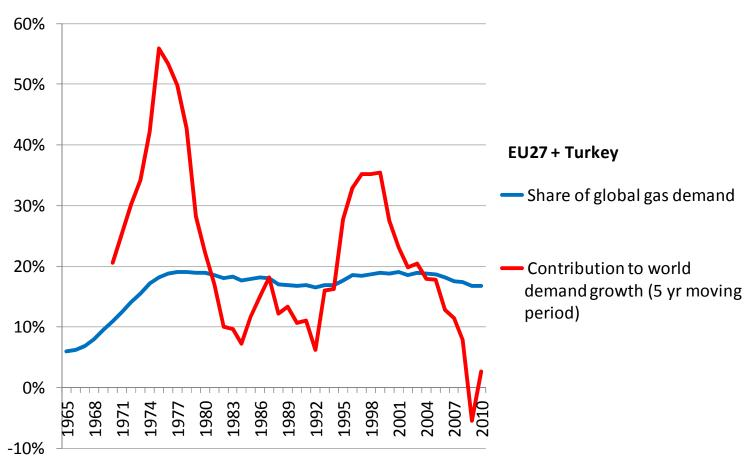


CAMBRIDGE | Research Group

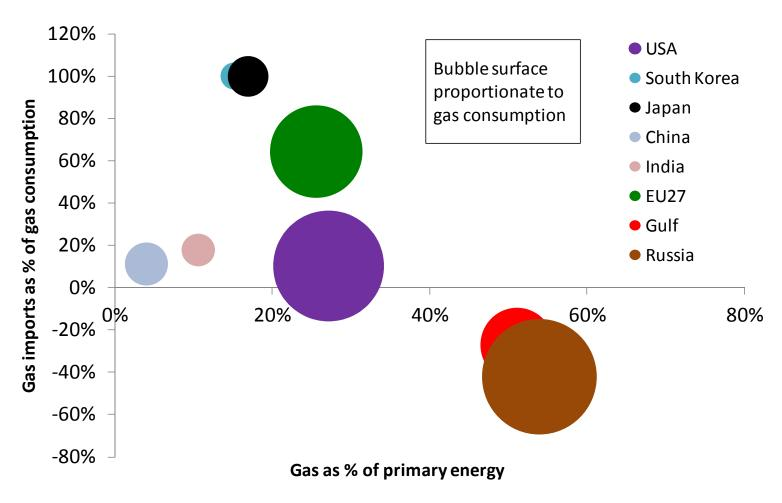
Contents

- 1. The golden age of gas behind us
- 2. Growing gas demand in power generation?
- 3. Continued gas import growth? Growing contribution from Russia?
- 4. Conclusions

Europe = 20% of global gas consumption



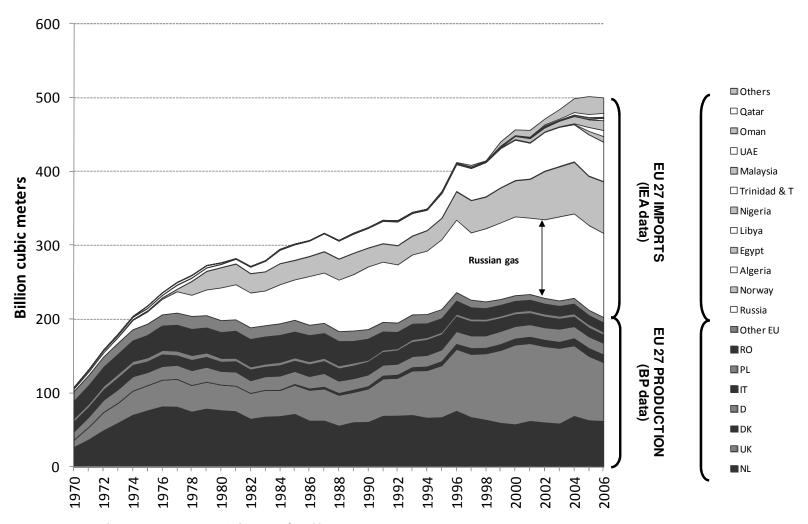
Europe 'gasified' through imports



Figures for 2010 Source: BP Statistical Review (2011)

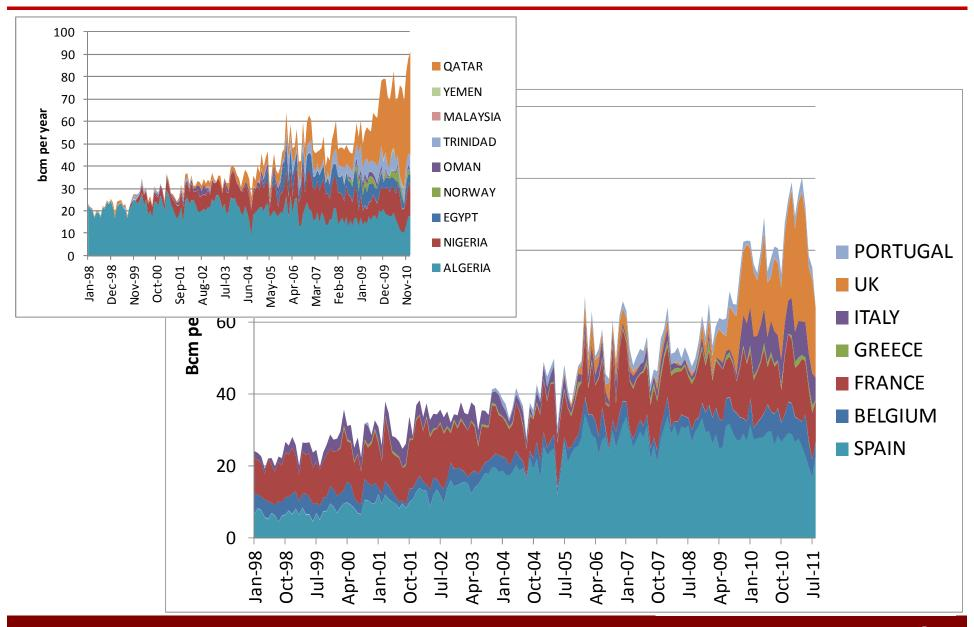


Since 1975, 100% of growth covered by imports



Sources: International Energy Agency; BP Statistical Review of World Energy

LNG accelerated diversification



Europe imports half of world traded gas

	EU27+TR Gas Imports	% of world trade
1970	6.4 Mtoe	29%
1980	67 Mtoe	57%
1990	130 Mtoe	56%
2000	200 Mtoe	46%
2010	321 Mtoe	51%

Excl. intra-FSU & intra-EU trade.

Source: BP Statistical Review



Growing imports from Russia?

- IEA, BP, etc., project significant expansion of pipeline imports, including growing Russian exports to Europe
- 1970s-1980s explicit commercial contracts made under un 'implicit political contract' – keep gas separate from foreign policy
- This 'enabling contract' did not survive the cold war great paradox...
- Mr Putin's foreign (and gas) policy, in a context of EU enlargement, has divided Europe and created an 'implicit security tax on gas'
- Commoditisation would help depoliticise, but Russia does not seem enthusiastic
- Can imports grow nonetheless?



Contents

- 1. A golden age of gas... behind us
- 2. Growing gas demand in power generation?
- 3. Continued gas import growth? Growing contribution from Russia?
- 4. Conclusions

Conclusions: for gas demand to grow...

At least some of the following would have to happen

- Some economic growth
- A return to a carbon (not renewables) policy -- fuel mix determined by relative costs including carbon price
- An efficient pan-European gas market, reducing the 'gas insecurity syndrome' in Central & Eastern Europe
- Fully commoditised Russian gas sold at hub price; disconnected from Russia's foreign policy; some level of competition upstream
- A European unconventional supply boom

New golden age of gas – likely for the world; unlikely for Europe

